For Professional Investors Only

VT De Lisle America Fund GBP(£) Units

Monthly Factsheet as at 31 May 2024

06/08/10

£405m

IA North America

Daily, 12 noon

Valu-Trac Inv.

Management

187

Fund Information

Launch Date

No. of Holdings

Fund Size

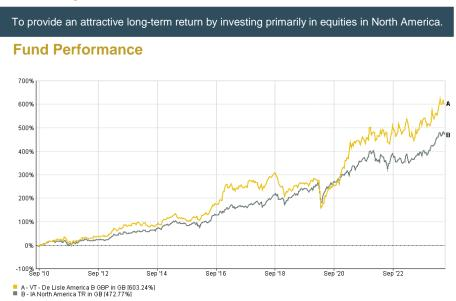
IA Sector

Pricing

ACD

Portfolio Manager Richard de Lisle

Fund Objective



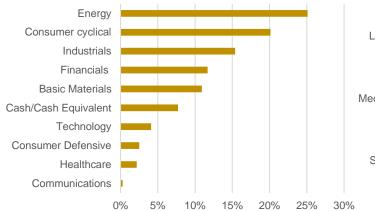
Performance

Cumulative	1 month	YTD	3 months	6 months	1 year	3 years	5 years	10 Years	Since Launch of Fund
VT De Lisle America GB(£)	0.4%	5.1%	6.3%	15.4%	27.0%	28.4%	102.6%	283.5%	603.2%
IA North America TR in GB	1.3%	8.7%	1.7%	13.8%	21.4%	32.9%	83.6%	252.7%	472.8%

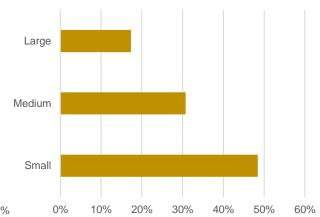
Annualised	1 Year	3 Years	5 Years	10 Years	Since Launch of Fund
VT De Lisle America GB(£)	27.0%	8.7%	15.2%	14.4%	15.2%
IA North America TR in GB	21.4%	9.9%	12.9%	13.4%	13.5%

Source: FE Analytics, 31/05/2024

Sector Allocation (%)



Market Cap Breakdown (%)



06/08/2010 - 31/05/2024 Data from FE fundinfo2024

Manager Commentary



In May, the Fund rose 0.4% and the IA North America TR rose 1.3% in another month where growth stocks outperformed value. Dollar holders were up 1.9% as sterling rose from \$1.249 to \$1.271. Markets fell in April and recovered in May but different sectors have performed very differently.

The dominant force has been the realisation that the Fed will not be cutting rates as previously hoped. We had a scare day on April 30 when it was mooted the Fed would actually raise rates and the Fund lost 3.0% that day. Then, as so often happens, there was an echo day on May 29 when a similar rumour caused the Fund to lose 1.3%, both in line with markets.

Joining the period together, we see the scares aren't working. The upward spikes in 2-year bonds and the dollar are eroded and we look again into the far distance where the US election will bring change at the Fed, whomever wins. It is reasonable to anticipate a more passive Fed and continued high deficit spending bringing inflation forward from the rear-view mirror and back into focus post election. This has happened before, and we are positioned for this scenario.

However, although the big commodity and bond markets are warming to this thesis, stock sectors in equities are not. Looking at the two months overall, there has been a fall in consumer cyclicals and relative strength in large cap growth. Economically sensitive areas have also underperformed with energy and industrials relatively weak. We are represented in all the weak areas such as consumer durables, housing, financials and energy.

We have managed to keep up by idiosyncratic strength in some of the stocks we hold in these sectors. We have also benefitted from the steady build of inflation hedge sectors such as tankers, base metals and precious metals. Uranium has also been particularly strong as some commentators now regard it as an AI play to provide the electricity needed.



Top 10 Holdings (%)

Cameco Corp	4.65%
Build-A-Bear Workshop Inc	2.95%
Murphy USA Inc	2.80%
MasterBrand Inc	2.80%
UFP Technologies Inc	2.43%
Builders FirstSource Inc	2.10%
Borr Drilling Ltd	2.06%
Celestica Inc	1.92%
Sterling Construction Company Inc	1.78%
Climb Global Solutions Inc	1.75%
Total	25.24%

Share class Information

Shareclass	B Shares Acc GBP (£)	B Shares Acc USD (\$)	B Hedged GBP (£)
Minimum Investment	£1,000	\$1,000	£1,000
Initial Charge	Nil	Nil	Nil
Management Fee	1.01%	1.01%	1.01%
OCF	1.05%	1.05%	1.05%
SEDOL	B3QF3G6	B4X7J4 2	BPLHRZ8
ISIN	GB00B3Q F3G69	GB00B 4X7J42 4	GB00BPLH RZ84

Ratios

	3yr	5yr	Since Iaunch
Volatility	17.99	21.64	17.96
Alpha	1.35	4.82	3.20
Beta	0.83	0.93	0.93
Sharpe ratio	0.28	0.55	0.66
Information Ratio	-0.08	0.16	0.13

Important Information

Past performance is not a reliable indicator to future performance. Issued by De Lisle Partners LLP, registered in England No.OC310994, authorised and regulated by the Financial Conduct Authority. The Authorised Corporate Director (ACD) is Valu-Trac Investment Management Limited(VT), registered in England No. 02428648. VT is authorised and regulated by the Financial Conduct Authority. The registered office of Valu-Trac Investment Management Ltd is Level 4, Dashwood House, 69 Old Broad Street, London EC2M 1QS; head office at Mains of Orton, Orton, Fochabers, Moray, Scotland IV32 7QE. The Fund qualifies as an undertaking for Collective Investment in Transferable Securities (UCITSIII). This document should not be construed as investment advice or an offer to invest in the Fund. Nor should its content be interpreted as investment advice for which you should consult your independent financial adviser and/or accountant. The information and opinion it contains have been compiled or arrived at from sources believed to be reliable at the time and are given in good faith, but no representation is made as to their accuracy, completeness or correctness. Any opinion expressed in this document represents the views of De Lisle Partners at the time of preparation, but is subject to change. For professional use only. The value of an investment and the income from it can fall as well as rise as a result of market and currency fluctuations and you may not get back the amount originally invested. Past performance should not be viewed as a guide to future performance. Please read the Prospectus before making an investment.